







We care, therefore we **Question**, we **Explore**, we **Give** and as a result, we **Succeed**.

KEY STAGE 4 PROSPECTUS
2024 - 2025

AN OVERVIEW OF THE Y9 OPTIONS PROCESS

Year 9 PCE 30<sup>th</sup> November 2023

Options Event 11th January 2024

Year 9 Form Tutor Discussions 12th Jan 2024 - 9th Feb 2024

Options Form Opens 26th January 2024 (Midday)

**Options Form Closes 9th February 2024 (Midday)** 

Discussions/Interviews (if needed) March/April 2024

**Final Options Confirmation May 2024** 

Student & Parent/Carer reply to confirm option choices

June 2024



## **CONTENTS**

The Other GCS SEN Care Pers	Curriculum in Years 10 and 11 er Useful Contacts SE Points Explained ND Department eers Information Advice & Educational Guidance sonal Development HE and RSE	4 5 6 6 7 8 8
CORE	English Language and English Literature Mathematics Physical Education Religious Studies Science	10 11 12 13 14
OPTIONAL	Land-Based (Agriculture/Animal Care) Art and Design Art Textiles Business Computer Science Digital Media Dance Drama Design & Technology Engineering Design Food Preparation and Nutrition Geography History Modern Foreign Languages Music Physical Education Sport Science Constructing the Built Environment Child Development and Care	16 17 18 19 20 21 22 23 24 25 26 27 28 29 30 31 32 33

### A MESSAGE FROM THE HEADTEACHER

We are justifiably proud of the great achievements of our students at Queen Elizabeth's Grammar School. Our School is a thriving, vibrant and active community which provides opportunities for students to excel academically and mature through involvement in our enrichment programme. There is a friendly and welcoming atmosphere, where the beliefs of hard work, personal courtesy and smart appearance remain priorities.

We have high expectations of you and we want to foster a strong work ethic and spirit of participation; we expect you to be a responsible young adult. We offer excellent teaching, where progress is carefully monitored and tracked within a highly supportive pastoral system where you are known as an individual. Our care, guidance and high quality advice on course choice and progression is at the core of our organisation.

If you work hard you will be successful.

Most of you will progress from Year 11 to directly enter our Sixth Form or choose to continue your studies in Further Education. We believe you will appreciate the atmosphere and positive relationships between other students, parents, staff and the community. We want you to fulfil your potential and more, to be prepared for life after school and to receive the standard of support and care expected of a high performing organisation.

Our commitment to you is that you will leave QEGS, not just ready for Ashbourne, Derbyshire or the UK, but ready for the world.

Mr S Garrity - Headteacher



### KEY STAGE 4 AT QEGS

#### AT QEGS WE:

- Ensure QEGS' values underpin our teaching and curriculum (Question, Explore, Give, Succeed). See the Curriculum Intent Statements for each subject if you require more detail
- Offer a broad and balanced curriculum with value and relevance both in and out of the classroom
- Promote and value academic and vocational, traditional and modern courses
- Prepare students for life beyond QEGS with an aim to be highly employable
- Ensure our staff and students' mental and physical wellbeing is at the heart of all that we do

We pride ourselves on the range and variety of courses available for study in Years 10 and 11. This booklet gives detailed information for you and your parents to read in order to help you with your choices. We offer a full range of GCSE courses, complimented by relevant and high value vocational qualifications. We also want you to develop skills and interests beyond your studies at school.

You will continue to study Core subjects (English Language, English Literature, Science, Maths, PE, RS, Core IT, RSE & PSHE), but you will have decisions to make about which other subjects and courses you wish to choose. You should consider what you might like to do in the future and, to keep your options open, you should choose a balance of courses.

All students study a minimum of ten hours per fortnight of Combined Science. If a student wishes to study Triple Science, they will have two additional hours over the two-week timetable, instead of the ten for Combined Science. Students could therefore select Triple Science, Geography or History, plus two further option subjects. This will mean covering science content at an accelerated pace compared to the combined science groups and reduced curriculum time elsewhere; reduced time for RS, and accessing core IT content via another format as opposed to a fortnightly lesson.

QEGS students will be able to discuss their choices with their form tutor. Time will also be given to you in Form Time and via individual appointments to help you investigate possible career pathways and to allow you to consult with Careers Advisors.

When you have made your choices, you will need to complete the Option Choices Form on the Intranet.

If you are currently at another school and you are thinking of coming to QEGS, please contact our Admissions and Transition Team via email admissions@qegs.email or phone 01335 343685.

### THE CURRICULUM IN YEARS 10 AND 11

The core subjects as shown below are still compulsory at Key Stage 4. The optional subjects are shown in the second section of the table along with the contact details for the lead member of staff.

	Subject	Contact	Email
	English Language and English Literature	Mrs Brown	brownn@qegs.email
ш	Mathematics	Mrs S Brankin	brankin@qegs.email
CORE	Physical Education	Mr Hallam	hallam@qegs.email
O	Religious Studies	Miss Edwards	edwards@qegs.email
	Science	Miss Hindes	hindes@qegs.email

	Land-Based (Agriculture/Animal Care)	Miss Whieldon	whieldon@qegs.email
	Art & Design	Mrs J Hilton	hiltonJ@qegs.email
	Art Textiles	Mrs J Hilton	hiltonJ@qegs.email
	Business Studies	Mr Chow	chow@qegs.email
	Computer Science	Mr Smith	smitha@qegs.email
	Digital Media	Miss J Fowler	fowler@qegs.email
	Dance & Drama	Mrs Corboz	corboz@qegs.email
AL	Design & Technology	Mr Phipps	phipps@qegs.email
N	Engineering Design	Mr S Walker	walkers@qegs.email
OPTIONAL	Food Preparation & Nutrition	Mrs Flinders	flinders@qegs.email
9	Geography	Miss Edwards	edwards@qegs.email
	History	Miss Robinson	robinson@qegs.email
	Modern Foreign Languages	Mr Hurley	hurley@qegs.email
	Music	Mr Atkins	atkins@qegs.email
	Physical Education	Mr Hallam	hallam@qegs.email
	Sport	Mr Hallam	hallam@qegs.email
	Child Development and Care	Mr Bembridge	bembridge@qegs.email
	Constructing the Built Environment	Mr Phipps	phipps@qegs.email

#### What is the EBacc?

The English Baccalaureate is an award which certifies and recognises a student's achievements across a core group of selected GCSE subjects both nationally and internationally, keeping young people's options open for further study and future careers.are only able to sit a final exam at the end of the course.

#### The EBacc is:

- English Language and Literature
- Maths
- The Sciences (Combined Science or separate Sciences)
- Geography or History
- a Language

Research shows that a pupil's socio-economic background impacts the subjects they choose at GCSE, and that this determines their opportunities beyond school. A study by the UCL Institute of Education shows that studying subjects included in the EBacc provides students with greater opportunities in further education and increases the likelihood that a pupil will stay on in full-time education. Sutton Trust research reveals that studying the EBacc can help improve a young person's performance in English and maths.

Places on some optional courses such as Construction, Childcare, Agriculture and GCSE PE courses may be limited because of the restrictions on physical resources and availability of places. To ensure suitability and progression, places on these courses may be offered following interviews and a selection process. If any subject or course is oversubscribed, or too few students opt for it to run, students will be offered their reserve choice.

### OTHER USEFUL CONTACTS

Head of Year 9 - Miss G Wilband wilband@gegs.email

Dept. Head of Year 9 - Mr J O'Keefe OKeefe@qegs.email

Assistant Headteacher (Curriculum) - Miss Ward ward@gegs.email

Leader of Employability and Careers Education - Ms K Morgan morgan@gegs.email

### GCSE POINTS EXPLAINED

GCSE grades were reformed a few years ago and are now graded with a new number scale from 9 to 1, with 9 being the highest grade. For example, as detailed in the table below if a student was to achieve a grade 6 at GCSE this is the equivalent to achieving a B in the old grading system. A standard pass is a grade 4 and a strong pass is a grade 5, the 4 being equivalent to a low C and a 5 being equivalent to a high C.



### SEND DEPARTMENT

Queen Elizabeth's Grammar School believes that students with Special Educational Needs or disabilities should be fully integrated into the main school curriculum whenever possible. Our department's role is to help make this a success.

Integration, together with in-class support, is continued in Years 10 and 11 with the aim of enabling our students to complete appropriate courses. Guidance will be offered to determine which courses should be followed. We aim to achieve realistic choices where the demands of all assessed units can be met, and the best possible individual pathway followed to enable future successes on leaving our school.

There will be an opportunity for some students to work in smaller groups and to receive further assistance with assessed tasks, depending on identified needs and up to date examination concession arrangements from the JCQ. Access to Information Technology facilities such as Quick Type, a laptop, Read Write Gold or a 'C' pen is available where deemed an appropriate way forward.

Emphasis is placed on preparation for Post-KS4 opportunities. Extended Learning Department staff and careers advisors will liaise to ensure appropriate career routes are researched. Students are supported and prepared for life beyond QEGS as an absolute priority. Progress is carefully monitored and staff liaise with parents and staff from appropriate external agencies on a regular basis. Mentors are allocated to students with Educational Health Care Plans (EHCPs) and this has proven to be very successful link between QEGS and home life.

The department also offers two fully staffed areas at lunchtimes and breaktimes to enable support with homework, organisation and social integration. As well as offering support from knowledgeable, experienced and friendly staff, access to ICT facilities is also available.

# CAREERS INFORMATION ADVICE AND EDUCATIONAL GUIDANCE (CIAEG)

It can be a difficult and confusing task for both students and parents to decide the best combination of subjects when entering Year 10, as many fourteen year old students have no clear idea of what form their future may take. Others, who appear to have definite plans at this stage often change them by the time they reach Year 11. It is for these reasons that most authorities in careers guidance emphasise the need for a balanced choice of subjects, as this can allow for possible changes in interest at a later date.

All school subjects have their own particular values and strengths, but there are considerations, which may help in making the final choice:

English, Mathematics and Science help young people to develop a wide range of essential transferable skills, crucial to success in the world of work. They are therefore considered to be important subjects and consequently take a prominent and compulsory part of the timetable.

- Whilst acknowledging that there are career openings from some subjects, there is little point in taking them if they do not correspond to your own aptitudes and interests. Good examination results in subjects you enjoy and do well at are of greater value in the future.
- You may be looking ahead to the Sixth Form or even Higher Education; if so, do remember that most 'A' level and Vocational subjects build on work done in Years 10 and 11. It can be very difficult to take them at Sixth Form level without the earlier background knowledge and skill development.
- Students have access to a full-time Careers Education & Guidance Coordinator in school.

To help you decide your future, there is an extensive Careers Information Advice and Educational Guidance programme which includes the following:

- Year 7 9 Careers Education is delivered by Form Tutors, Careers Advisors and Guest Speakers as well as in subject lessons. Students are encouraged to investigate different industries, understand the labour market and understand routes into different professions. But more than anything Key Stage 3 Careers Education is about students understanding themselves and their skills and attributes and how these may link to various careers. In addition students will learn about the importance of equality and diversity in the workplace, how to be safe in the workplace, developing employability skills and how to develop their financial capability to name but a few topics. Ultimately careers education is about preparing our young people for the workplace.
- Year 10 & 11 You will be helped to develop decision making skills and we will further raise your awareness of different careers by means of talks from employers, careers interviews, World of Work Week and a week of work experience. The work experience takes place at the end of the year when you will spend time with an employer. A five day World of Work Event which involves two days in school undertaking activities such as CV writing, interview techniques and a mock interview, occupational talks, apprenticeship sessions and team building activities. You will spend the other three days visiting higher and further education establishments of your choice. The purpose of the event is to inform students of a range of careers pathways, entry requirements and allow them to talk to representatives from business and industry so that they make appropriate Post -16 choices in Year 11.

### PERSONAL DEVELOPMENT

Our curriculum is broad, diverse, and inclusive. It recognises the wide range of interests and backgrounds of our students and community, and both supports and promotes high aspirations.

Our students have the opportunity to access not just a high-quality set of subjects, but also a plethora of clubs, trips, visits and other opportunities to broaden their experience; enhance their communication and organisational skills; and develop their cultural capital as part of a full education.

Our values of **Respectful**, **Responsible** & **Ready to Achieve** form the core of our curriculum – with students developing these values across all of the taught and wider co-curriculum offer.

We place immense importance in good attendance, and actively promote and support strong attendance to school. Good attendance will allow your child to develop our values and support them to become successful and confident adults.

At QEGS we value student voice, and student council opinion to continue to ensure that we are a school that students, and staff, enjoy being in.

### PSHE AND RSE

PSHE and RSE is all about preparing ourselves to be the best people we can be, both now and in the future. The skills shown here help us to do this. We will look at how we are doing in our lessons, and always aim to improve.

The table below helps show some of our learning aims.

,						
<b>Levels 9 - 7:</b> Demonstrate and overcome changes in life for myself, and others						
Evaluate: I can decide, with evidence, whether what we study has value to me and others						
Argue persuasively: I can put my point across in a way others see as meaningful						
Make accurate critical assessment: I can think in a sensible way that helps me change my opinions based on evidence						
Analyse and apply: I can examine something we learn about in detail						
Levels 6 - 4: Manage changes in my life						
Reflect: I can think deeply, or carefully about what we study and how it effects you						
Explain: I can make what we are learning about clear by describing it in more detail						
Demonstrate: I can show why something is what it is when we learn about it						
Justify: I can say why my view, or someone else's, is correct on what we are learning						
Levels 3 - 1: Identify life changes						
Suggest: I can come up with useful ideas on something we are studying						
Describe: I can use words to say what something we learn about is like						
List: I can give some examples of something we are looking at						
State: I can say what something is when we learn about it						

NOTES			

### **ENGLISH LANGUAGE & ENGLISH LITERATURE**

#### Aims of the Course

English Literature and English Language are taught separately at QEGS resulting in two separate qualifications for students. In both subjects, however, you will continue to develop your skills in the area of speaking, listening, reading and writing.

Our aim is to make you confident, fluent and knowledgeable speakers, readers and writers with a life long enjoyment of language and literature.

For your information our exam board is AQA:

English Language (8700)

https://filestore.aqa.org.uk/resources/english/specifications/ AQA-8700-SP-2015.PDF

English Literature (8702)

https://filestore.aqa.org.uk/resources/english/specifications/ AQA-8702-SP-2015.PDF

#### **Course Content**

#### Reading

You will study texts in class: a Shakespeare play; 19th century texts and extracts; 20th century texts and extracts; 21st century texts and extracts consisting of non-fiction, novels, drama and poetry, but you will also be expected to continue reading regularly on your own. As well as studying a wide range of texts from the three centuries, you will also look at other writing such as reviews, diaries and journalism.

#### Writing

You will learn to write for a range of purposes including essay writing for exam questions; descriptive/narrative writing and writing that presents a specific viewpoint. Writing will be assessed as part of both Language exams and there will also be a larger component than previously for SPaG (spelling, punctuation and grammar) in the Literature exams. You will continue to extend your knowledge of vocabulary and accuracy in spelling and grammar. The drafting skills you have already gained in Key Stage 3 will be developed.

#### **Speaking and Listening**

You will take part in one speaking and listening assessment in Key Stage 4, which may be filmed for submission to the exam board. This assessment will require you to present to a selection of your peers upon a chosen topic that you feel passionately about and respond to audience questions. We hope to make you confident with speaking in formal and informal situations, using Standard English when appropriate. This element receives a separate certificate at pass, merit or distinction and does not count towards the final English Language or Literature grade.

#### **Assessment**

#### Examination (100%):

#### **English Language**

There will be two exams, the first, exploring creative reading and writing and, the second, writer's viewpoints and perspectives. These are worth 50% each of the final grade and both consist of a reading and writing section.

#### **English Literature**

There will, again, be two exams: the first, Shakespeare and the 19th-century novel and, the second, modern texts and poetry. The first is 40% and the second 60% of the final grade.



#### **Beyond GCSE**

Qualifications in English lead you to a wide range of job opportunities such as:

- Journalist (newspaper, magazine, etc.)
- Editor
- Tutor
- Teacher (secondary/ primary)
- Publisher
- Writer

- Web Content Writer
- Advertising Copywriter
- Administrator/Personal Assistant
- Marketing Executive
- Media Researcher/ Social Media
- Legal Secretary
- Lawyer
- And so many more...

#### **Student Voice**

"English makes me more confident. I can express my opinion."

"The texts are interesting and they are still relevant to life today."

"I really like the creative writing tasks – I'm learning how to write better stories."

### **MATHEMATICS**

#### Aims of the Course

- To develop mathematical knowledge along with oral, written and practical skills in a manner that encourages confidence, enjoyment and perseverance.
- To apply Mathematics in everyday situations, and to develop an understanding of the part that Mathematics plays in the world around us.
- To solve problems, present solutions clearly and to demonstrate an ability to handle tasks with confidence.

For your information our exam board is AQA: <a href="https://www.aqa.org.uk/subjects/mathematics">www.aqa.org.uk/subjects/mathematics</a>


#### **Course Content**

#### **Foundation Level**

At Foundation Level, the course has an emphasis on the continued development of numeracy skills with further study of data handling processes, fundamental techniques in shape and in solving a variety of equations.

#### **Higher Level**

At Higher Level, further study is undertaken introducing vector methods and advanced trigonometry in shape and a comprehensive study of algebraic techniques with a focus on the solution of multi-stage problems.



#### Assessment

#### Examination (100%):

In your final examination you will sit three written papers, (papers are 1hr 30mins in duration), one of the papers will be a non-calculator examination. These are designed so that you can demonstrate your Mathematical knowledge and your ability to solve contextual problems.

The tiers of entry for the examination correspond to the course you followed in Years 10 and 11 with a range of awards available for each tier of entry.

Coursework is no longer used to assess the 'Using and Applying Mathematics' aspect of the National Curriculum. Each of the written papers will include questions that will assess this area.

#### **Beyond GCSE**

Mathematics is a core subject in the National Curriculum. It can therefore be studied at a higher level as a subject in its own right, or as a service subject in areas such as Engineering, Science, Psychology, Geography and Economics.

A qualification in Mathematics continues to be demanded in all walks of life, and skills acquired in this subject can be put to positive use in almost all areas of employment, including:

- Accounting and Finance
- Engineering
- Research Science
- Computing
- Medicine/Veterinary
- Architecture
- Economist

### PHYSICAL EDUCATION

All students continue to participate in PE at Key-Stage 4, with one practical Core PE lesson each week. Students will be given an option to choose an activity pathway, so that they can take part in the sports and exercise that they enjoy. Over the year they will take part in 8 different activities. Each block will last for five lessons. Five blocks will take place in the autumn/winter and winter/spring terms and three over the summer term. Choices fall in line with National Curriculum orders which specify that students should take part in at least 2 different activities and competitive games.

During each block of work students will:

- Acquire and develop skills
- Look at tactics and compositional ideas
- Evaluate and improve performance
- Understand that psychical activities contribute to a healthy lifestyle
- Take on roles of official, coach, scorer, time-keepers etc
- Become aware of local opportunities to continue participation
- Body management & fitness development

Year 10 P.E. Example Option Blocks					
Pathway 1	Pathway 2	Pathway 3	Pathway 4	Pathway 5	Pathway 6
Volleyball	Football	Hockey	Netball	Walking	Table Tennis
Football	Rugby	Volleyball	Table Tennis	Badminton	Fitness
Hockey	World Contact	Badminton	Volleyball	Trampoline	Walking
Rugby	Handball	Table Tennis	Hockey	Volleyball	Badminton
Netball	Basketball	Football	Badminton	Orienteering	Trampoline
Athletics	Athletics	Tennis	Rounders	Tennis	Ultimate Frisbee
Rounders	Tennis	Cricket	Tennis	Softball	Tennis
Tennis	Cricket	Softball	Cricket	Rounders	Golf

#### **Extra Curricular Activities:**

In Key-Stage 4, school teams continue to run in athletics, badminton, basketball, cricket, cross-country, football, hockey, netball, rugby, rounders, swimming, table tennis and tennis.

Other clubs and tournaments also take place throughout the year in dance, fitness training, trampoline and volleyball during lunchtimes and after school.

Students will also get the opportunity to sign-up to represent their House in athletics, cricket, cross-country, hockey, football, netball, rounders, rugby, swimming.







GCSE / CEA

### RELIGIOUS STUDIES

#### Aims of the Course

Religious Studies is an exciting and challenging subject where students will be challenged with questions about belief, values, meaning, purpose and truth, enabling them to develop their own attitudes towards religious issues with a particular focus on Christianity and Islam. Students will also gain an appreciation of how religion, philosophy and ethics form the basis of our culture.

They will develop analytical and critical thinking skills, the ability to work with abstract ideas, leadership and research skills. This will help students prepare for further study with valuable skills which can be applied across a variety of academic and professional pursuits.

For your information our exam board is AQA: www.aqa.org.uk/subjects/religious-studies/gcse/religiousstudies-a-806

#### **Course Content**

There is one full course GCSE on offer. The full course GCSE is split into two exam papers and involves the study of:

#### Paper 1

- Christian Beliefs and Practices
- Muslim Beliefs and Practices

#### Paper 2

These beliefs and practices are then applied to:

- Relationships and Families
- Life and Death
- Crime and Punishment
- Peace and Conflict

#### **Assessment**

There are two exams at the end of Year 11. Each are worth 50% of the total mark.

Each exam is 1 hour and 45 minutes.

#### **Beyond GCSE**

Religious Studies is a very desirable academic subject among employers and places of further education. As well as teaching you to analyse complex religious concepts, it also teaches you to show understanding and tolerance towards others as you offer reasonable, balanced arguments to justify your own personal beliefs. With these vital skills you will find that people who have studied Religious Studies, whether it be to GCSE or even degree level, have gone on to have jobs in a wide variety of areas including media and journalism, commercial business, medical profession, the police and armed forces. The GCSE provides an excellent basis for taking Religious Studies and General Studies at A-Level.

### SCIENCE

#### Aims of the Course

Science is a set of ideas about the material world. The AQA specification includes all the parts of what good science is at GCSE level: whether it be investigating, observing, experimenting or testing out ideas and thinking about them. The way scientific ideas flow through the specification will support you in building a deep understanding of science.

Scientific exploration has formed and continues to shape the way in which we view the world. We hope students will recognise how enormously useful Science has become and how important it is to use our knowledge thoughtfully and responsibly.

For your information our exam board is AQA: <a href="http://www.aqa.org.uk/subjects/science/gcse">http://www.aqa.org.uk/subjects/science/gcse</a>

#### **Course Content**

#### Combined Science (Trilogy) - Core

This double award is equivalent to two GCSEs in Science, including content in all three of the Sciences; Biology, Chemistry and Physics.

#### Separate Sciences (Triple Science)

Students will gain three GCSEs in Sciences, i.e. one each in Biology, Chemistry and Physics.

All students study a minimum of ten hours per fortnight of Combined Science. If a student wishes to study Triple Science, they will have twelve lessons over the two-week timetable, instead of the ten for Combined Science. Students could therefore select Triple Science, Geography or History, plus two further option subjects. This will mean covering science content at an accelerated pace compared to the combined science

groups and reduced curriculum time elsewhere; two hours instead of three for RS, and accessing core IT content via another format as opposed to a one hour per fortnight lesson.



#### Assessment

This qualification is a two-year linear course, meaning that students will sit all their exams at the end of the course.

For Combined Science there are six papers: two Biology, two Chemistry and two Physics. All of the papers are 1 hour 15 minutes in length and each is equally weighted, so is worth 16.7% of the grade and has 70 marks. They can include multiple choice, structured, closed, short answer and open response questions. A minimum of 10% of marks will test maths skills in GCSE Biology; 20% in GCSE Chemistry; and 30% in GCSE Physics.

For each of the Separate Sciences there are two papers, each of which is 1 hour 45 minutes, therefore students following this course will sit six papers in total (two for Biology, two for Chemistry and two for Physics). The papers are equally weighted; each is worth 50% of the grade and has 100 marks available. They can include multiple choice, structured, closed, short answer and open response questions. A minimum of 10% of marks will test maths skills in GCSE Biology; 20% in GCSE Chemistry; and 30% in GCSE Physics. Core to both course content are the required practicals, which all students must undertake; eight practicals for each of subjects within Separate science (Triple) course and a total of 16 for the Combined Science (Trilogy) course. Students will be assessed on their practical skills in the exams, with at least 15% of the marks relating to these practicals.

#### **Beyond GCSE**

Students who study either course at the Higher Level will be eligible to progress onto study at A-Level, subject to meeting the entry requirements. These courses include Biology, Chemistry, Physics and a BTEC Science Level 3 course.

These will build on the content and skills from GCSE, helping you to develop research, problem solving and analytical skills. They will allow you to challenge ideas and show how you worked things out through logic and step-by-step reasoning. These skills and ideas are key for lots of STEM careers, particularly in healthcare, medicine, pharmaceuticals, energy industry and developing new technologies, including engineering (flight, buildings, space), astronomy and robotics. Students who study either course at the Higher Level will be eligible to progress onto study at A-Level, subject to meeting the entry requirements.

NOTES			

Level 2

### LAND-BASED

# CITY AND GUILDS LEVEL 2 EXTENDED CERTIFICATE 2 IN AGRICULTURE/ANIMAL CARE

#### Aims of the Course

The programme provides exciting opportunities to achieve industry recognised qualifications, skills and experience that can help students to progress onto Post 16 Further Education. Students benefit from a day at placement for a real "handson" experience and build a portfolio based on evidence and knowledge. QEGS students have also been involved in competitions against other schools at Bakewell Showground (very successfully) and the Ashbourne and Uttoxeter Sheep fairs.

For your information our awarding body is City and Guilds: <a href="https://www.cityandguilds.com">www.cityandguilds.com</a>

#### **Course Content**

Students will attend a placement that they have secured. Full health and safety checks will be carried out prior to any placement. Our tutor assessor, Miss Whieldon, will visit regularly to support both the technical and academic study necessary for each qualification. It is expected that students will be fully involved in all aspects of work which their placement can offer throughout the course of the academic year. Students will be expected to keep a diary of what they have done, what they have learned and how they are developing. The aim is to improve theoretical learning through practical activity.

#### **Assessment**

Each unit of study will be assessed against grading criteria set by the awarding body. A variety of assessment methods will be used including performance observation, written evidence, case studies and assignments. All work is internally marked and samples are externally verified. The qualification will be awarded on the quality of the students work in terms of their application, commitment and achievements over the course.

#### **Beyond this Course**

City and Guilds Level 3 study at an Agricultural College such as Reaseheath, Rodbaston, Burton or Derby; an Apprenticeship/Traineeship with a land based training provider. The course also encompasses a programme that develops employability skills and personal development enabling students to flourish in the workplace.

Students will undertake an interview with QEGS staff, places will be offered on the basis of experience and career pathway plans.









### ART AND DESIGN

#### Aims of the Course

Choosing Art and Design enables students to explore their creativity through a diverse range of media such as painting and drawing, printmaking, sculpture, ceramics, photography, textiles, digital manipulation and many more. Students will be encouraged and supported to develop their skills in a wide range of media to a high standard that will enable students to then develop their ideas fully in an ambitious and exciting way. Students will be encouraged to develop important skills in developing and refining concepts and will be expected to work independently throughout the two years to build a sophisticated and creative portfolio.

For your information our exam board is AQA: https://www.aga.org.uk/subjects/art-and-design/gcse/artand-design-8201-8206

#### **Course Content**



Students will produce a portfolio of work exploring a range of skills and techniques within Art and Design. You will respond to a range of exciting themes, ideas and stimuli in order to produce exciting and ambitious outcomes. Teachers will guide students through a range of media developing their technical skills to give the students the confidence

to realise their ideas. There will be opportunities to develop current skills while also trying new and exciting processes. Students will use sketchbooks to record their observations, ideas, experiments, research and written annotation to back up practical outcomes that are generated.

#### Assessment


Portfolio of work - controlled assessment (60%): The portfolio is the work done throughout Year 10 and part way into Year 11. Project 1 is started at the beginning of Year 10 through until the Summer Term in Year 10. Project 2 begins during the Summer Term of Year 10 through until January Year 11. All coursework is handed in at the beginning of January Year 11. Projects are decided yearly by the Art Dept. Staff. Your work is marked by the centre and moderated by the Exam Board (AQA).

#### Externally set assignment - (40%):

Question papers are issued to students at the start of January. Preparation time is decided by the centre and work starts in January (Year 11). There is then 10 hours supervised time in which a major outcome is realised in April. We will ask you to display your course work and externally set work in an exhibition at the end of the course, usually around June. The exhibition of GCSE Art work is very popular and your parents and friends will be invited to come and look at what you have achieved.

#### **Beyond GCSE**

This course also gives students the foundation to move onto A Level Art & Design or BTEC Art and Design where students are able to build their course and could specialise in a range of Art and Design options. This could be followed by a range of related Higher Education courses. There are increasing opportunities for employment within Art and Design and



range of areas such as: Fine Artist, Graphic Designer, Interior Designer, Product Designer, Architecture, Illustrator, Sculptor, Curator, Set Designer, Textiles Artist/ Designer and many more. Many of our students have gone on to study Art and Design related courses at university and pursued careers in Art and Design.



### **ART TEXTILES**

#### Aims of the Course

Choosing Art Textiles enables students to explore their creativity through a diverse range of textile media such as embroidery, fashion, printing, fashion drawings, print designs, digital manipulation and many more. Students will be encouraged and supported to develop their skills in a wide range of media to a high standard that will enable students to then develop their ideas fully in an ambitious and exciting way. Students will be encouraged to develop important skills in developing and refining concepts and will be expected to work independently throughout the two years to build a sophisticated and creative portfolio.

For your information our exam board is AQA: <a href="https://www.aqa.org.uk/subjects/art-and-design/gcse/art-and-design-8201-8206">https://www.aqa.org.uk/subjects/art-and-design/gcse/art-and-design-8201-8206</a>

#### **Course Content**



Students will produce a portfolio of work exploring a range of skills and techniques within textile and fashion design. You will respond to a range of exciting themes, ideas and stimuli in order to produce exciting and ambitious outcomes.

Teachers will guide students through a range of media developing their technical skills to give the

students the confidence to realise their ideas. There will be opportunities to develop current skills while also trying new and exciting processes. Students will use sketchbooks to record their observations, ideas, experiments, research and written annotation to back up practical outcomes that are generated.



#### **Assessment**

#### Portfolio of work - controlled assessment (60%):

The portfolio is the work done throughout Year 10 and part way into Year 11. Project 1 is started at the beginning of Year 10 through until the Summer Term in Year 10. Project 2 begins during the Summer Term of Year 10 through until January Year 11. All coursework is handed in at the beginning of January Year 11. Projects are decided yearly by the Art Dept. Staff. Your work is marked by the centre and moderated by the Exam Board (AQA).

#### Externally set assignment - (40%):

Question papers are issued to students at the start of January. Preparation time is decided by the centre and work starts in January (Year 11). There is then 10 hours supervised time in which a major outcome is realised in April. We will ask you to display your course work and externally set work in an exhibition at the end of the course, usually around June. The exhibition of GCSE Art work is very popular and your parents and friends will be invited to come and look at what you have achieved.

#### **Beyond GCSE**

This course also gives students the foundation to move onto A Level Art & Design or BTEC Art and Design where students are able to build their course and could specialise in a range of Art and Design options. This could be followed by a range of related Higher Education courses. There are increasing opportunities for employment within Textile Design and the Creative Industries in a range of areas such as: textile artist/designer, fashion designer, embroiderer, interior designer, shoe designer, fashion buyer, print designer, fashion stylist, clothing technologist, visual merchandiser, and many more. Many of our students have gone on to study Art and Design related courses at university and pursued careers in Art and Design.



### **BUSINESS**

#### Aims of the Course

The Business course challenges students to critically evaluate business behaviour and how this affects a wide variety of stakeholders including customers, employees and society. Since business activity has such a profound impact on all of society, an understanding of business behaviour should be of considerable benefit to students in both their future careers and their life in general.

For your information our exam board is Edexcel: Edexcel GCSE Business Syllabus (2BS01).

https://qualifications.pearson.com/en/qualifications/edexcelgcses/business-2017.html

#### **Course Content**

The course investigates a large number of topics in considerable depth to reflect the complexity of the subject, looking at both the internal and external factors that affect business activity.

Topics covered include: business finance, franchising, managing stock, effective recruitment, motivation, technology and business, marketing and ethics.

#### The two themes covered are:

- Theme 1: Investigating small businesses
- Theme 2: Building a business

The course will involve students in a wide variety of activities, including analysis of up-to-date business case study material, the gathering of research data, decision making exercises and business simulations. Some of these activities will involve the use of I.T.

Students will benefit greatly from a keen interest in how businesses work and an eagerness to actively engage in the subject. In Business, it is important that students feel comfortable dealing with numerical data, but high level mathematical skills are not required. The ability to express written argument logically will help ensure students do well in this subject.

#### **Assessment**

#### Theme 1: Investigating small businesses

- 90 minutes, 90 marks (50% of the GCSE qualification)

#### Theme 2: Building a business

- 90 minutes, 90 marks (50% of the GCSE qualification)

The papers will consist of calculations, multiple-choice, short-answer and extended-writing questions and will be based on business contexts given in the paper.

#### **Beyond GCSE**

The course gives a very detailed insight into how businesses operate and, as many students will go on eventually to work in business, it will be of tremendous value to them. In addition, success in the GCSE Business Studies course provides an excellent basis for progression to A Level Business Studies and A Level Economics at QEGS. In turn, both of these subjects can be studied further in Higher Education where they form the basis of an extremely wide range of popular courses. Access to a career in a related profession or business management is then possible.





### **COMPUTER SCIENCE**

#### Aims of the Course

The course will give you a real, in-depth understanding of how computer technology works and how concepts of computing are being applied to the future jobs market. You will peek behind the curtain to see how computer systems are built, how software is developed and vulnerabilities that hackers exploit to steal your personal data.

For your information our exam board is OCR: <a href="https://www.ocr.org.uk/qualifications/gcse/computer-science-j277-from-2020/">https://www.ocr.org.uk/qualifications/gcse/computer-science-j277-from-2020/</a>

#### **Course Content**

The course studied is the OCR GCSE Computer Science (J277). The course is designed to enhance your knowledge and skills in the technology that makes modern computer systems work. Some key areas are:

- Systems Architecture giving you an in depth understanding of the components that make computer systems of all shapes and sizes run; as well as how to build your own.
- Software Development/Programming which will show you how to build your own custom software solutions including games and apps.
- Network Security where you will look at the tools and techniques that hackers use to exploit computer systems and get access to all sorts of sensitive data. You will be given the chance to try and stop these attacks in a live simulation.
- Algorithms you will be taught to think like a Computer Scientist and solve all sorts of real-world problems at the drop of a hat using a number of techniques.
- Networks you will get to see how networks are constructed and take an in-depth look at the role of the internet.
- Ethics & Legislation whilst on the course, you will look
  at some of the concerns that technology poses to the
  world, such the role of artificial intelligence in the future,
  surveillance, as well as how the law is changing to try and
  keep up with new threats.
- As well as much more....

#### Assessment

The course is assessed through two exam papers.

**Question Paper: Computer Systems** – 50% (1 hour 30 minutes)

Computational Thinking, Algorithms & Programming – 50% (1 hour 30 minutes).

Students will not be assessed for their **programming** ability on the course, however will have ample opportunity to partake in various projects to further their knowledge and understanding.

#### **Beyond GCSE**

The course will stimulate interest and engagement with technology and technology related careers. There is a demand for professionals who are qualified in computing in all industries and careers today. Students who want to go on to higher study and employment in the field of Computer Science will find that this course provides a superb stepping stone. Students can use the course to think about 'future careers', which are those jobs that don't exist today, but that will arise as a direct result of the increased use of technology in the business world.

The course is also an excellent preparation if you want to study or work in areas that rely on the skills you'll develop, especially where they're applied to technical problems. These areas include engineering, financial and resource management, science and medicine.

#### BTEC L1/L2 Tech Award

### DIGITAL MEDIA

#### Aims of the Course

The BTEC Tech Award in Creative Media Production gives students the chance to develop valuable skills and techniques in different disciplines, produce a practical response to a digital media brief, and explore potential careers in the industry.

For your information our awarding body is Pearson: https://qualifications.pearson.com/en/qualifications/btectech-awards/creative-media-production-2022.html

#### **Course Content**

The course is a practical introduction to life and work in the Creative Media industry and has two internally assessed components and one that is externally assessed:

### Component 1

**Exploring** media products

#### **Component 2**

Developing digital media production skills

#### **Component 3**

Responding to a brief

These components build on each other and are designed to motivate students by helping them put what they've learned into practice and grow in confidence.

#### Component 1 (taken in the spring term of Year 10)

Exploring media products - Worth 30% of the overall grade. In component 1, students carry out investigations into media products in the audio/ moving image, publishing and interactive sectors. They have the freedom to choose products that interest them and will analyse the way that media producers use a variety of tools and techniques to create meaning for their audiences.

#### Component 2 (taken in the autumn term of Year 11)

Developing digital media skills - Worth 30% of the overall grade. During component 2, students will have the opportunity to experiment with a variety of media production skills and techniques and then apply those skills to re-imagine a past media product for a modern teenage audience. They will reflect on their progress and develop strategies for improvement.

#### Component 3 (taken in the spring term of Year 11)

Create a media product in response to a brief - Worth 40% of the overall grade. In component 3, students will produce a media product in response to a brief, under controlled conditions. In this summative task, students will learn how to respond to a brief, plan their response, apply production skills and techniques, justify the outcome they have developed and reflect on their application, time management & use of sources.



#### Assessment

Assessment: Components 1 and 2 are internally assessed and externally moderated. Component 3 is externally assessed.



#### **Digital Media Options Video**



voutu.be/si37eBKEbB0

#### What can this qualification lead to?

This qualification will support learners in progression to the level 3 Creative Digital Media single or triple awards in Sixth Form or to an Apprenticeship in the field. Beyond level 3, learners can undertake a range of further and Higher Education courses or employment in a wide range of job roles across the digital media industry, including film and television, radio, digital design, graphic design, animation, games design, web design, advertising, esports, journalism and photography.



#### **Student Voice**

"There are lots of options when you study Digital Media and lots of jobs you can go into"

"Digital Media is way more practical than other subjects, you get to work on real productions"

**BTEC Tech Award** 

### PERFORMING ARTS: DANCE

#### Aims of the Course

The BTEC Tech Award in Performing Arts: Dance is a practical introduction to life and work in the industry, and students can explore the sector while:

- Developing skills and techniques
- Choreographing and delivering a workshop performance
- Analysing, evaluating and enhancing your own skills

For your information our awarding body is Pearson: https://qualifications.pearson.com/en/qualifications/btectech-awards/performing-arts.htmlscience-j277-from-2020/

#### **Course Content**

BTEC Tech Award is based on 100% coursework with NO formal examination at the end of the two years.

#### **Component 1:**

**Exploring the Performing Arts** 

You will observe and reproduce existing repertoire, as well as explore the performance styles, creative intentions and purpose of the work. Understand the roles, responsibilities and skills of those involved in creating the repertoire. Develop performance techniques, approaches and process, and how practitioners create and influence what is performed.

#### Component 2:

**Developing Skills and Techniques** 

Gain physical, interpretative and rehearsal skills during workshops and classes. Apply technical, stylistic and interpretative skills in performance and reflect on your own progress and use of skills in performance, as well as how you can improve.

#### Component 3:

Performing to a Brief

You will work in groups to create a performance based on the set brief. You will use the brief and what you have learnt to choreograph your workshop performance. You will review the development process, perform to a target audience and reflect on the performance in an evaluation report.



#### Assessment

#### Component 1:

Exploring the Performing Arts – internally assessed 30%

Practical workshops, written journal and reflective evaluation.

#### Component 2:

Developing skills and techniques – internally assessed 30%

Practical workshops and technique classes, written journal and reflective evaluation.

#### Component 3:

Performing to a Brief – externally assessed 40%

#### **Beyond GCSE**

By obtaining a BTEC Tech Award in Dance students will be able to progress onto a BTEC National Diploma in Performing Arts or A Level in Dance providing students with the skills necessary for employment in the Performing Arts industry, Higher Education or courses at specialist Performing Arts Schools.





### **DRAMA**

#### Aims of the Course

- Apply knowledge and understanding of drama when making, performing and responding to drama
- Explore performance texts, understanding their social, cultural and historical context including the theatrical conventions of the period in which they were created
- Develop an awareness and understanding of the roles and processes undertaken in contemporary professional theatre practice

For your information our exam board is OCR: <a href="https://www.ocr.org.uk/qualifications/gcse/drama-j316-from-2016/">https://www.ocr.org.uk/qualifications/gcse/drama-j316-from-2016/</a>

#### **Course Content**

GCSE Drama consists of 60% practical coursework and 40% written examination. All students will study the following areas:

#### **Devising Drama**

Explore a given stimulus (provided by OCR), through practical exploration and create a piece of devised drama. Throughout the process you will keep a portfolio of evidence and provide a written evaluation of your own work.

#### **Presenting and Performing Texts**

Application of presentation and performance skills through realising two extracts from one text. You will study the full text considering how the social, cultural and historical aspects of the text might have an impact on your realisation. You will practically explore two contrasting sections, and then perform in a live performance.

#### Performance and Response

Written Paper

- Section A: Study a whole performance text
- Section B: An analysis and evaluation of live theatre performance

#### Coursework:

- 1) Devising Drama
- 2) Presenting and Performing Texts

You can also follow a Design route and do not have to act at all. You could study lighting, sound design, props, costume and set design. You will work with a group for devising and performance to support them in their designs for their productions. In the written exam you will still study Blood Brothers and complete a live review.

#### **Assessment**

Devising Drama, 60 marks non-exam assessment 30% of total GCSE

Presenting and Performing Texts, 60 marks external examiner, 30% of total GCSE

Drama: Performance and Response, 80 marks, 1 hour 30 minutes written exam, 40% of total GCSE

#### **Beyond GCSE**

By obtaining a GCSE in Drama students will be able to progress onto a BTEC National Diploma in Performing Arts or A Level Drama and Theatre providing students with the skills necessary for employment in the Performing Arts industry, Higher Education or courses at specialist Performing Arts Schools.





### **DESIGN & TECHNOLOGY**

#### Aims of the Course

This course is designed to encourage students to develop an awareness of the nature and significant importance of Design and Technology in a rapidly changing society. Design and Technology is a practical subject area which requires the application of knowledge and understanding when developing ideas, planning, producing products and evaluating them. In all of the Design & Technology students will be taught a range of designing skills such as how to be creative designers, how to evaluate products of their choice, how to use CAD/CAM and a range of graphical communication skills including ICT. They will also be taught a range of making skills including how to select tools and equipment, work in a safe manner, how to work accurately and where Computer Aided Manufacturing techniques can be applied. The course aims for students to become autonomous and problem solvers as individuals and members of a team. These are skills which potential employers look for when students leave school.

For your information our exam board is AQA: <a href="https://www.aqa.org.uk/subjects/design-and-technology/gcse/design-and-technology-8552">https://www.aqa.org.uk/subjects/design-and-technology/gcse/design-and-technology-8552</a>

#### **Course Content**

GCSE Design and Technology will prepare students to participate confidently and successfully in an increasingly technological world. Students will gain awareness and learn from wider influences on Design and Technology including historical, social, cultural, environmental and economic factors. Students will get the opportunity to work creatively when designing and making and apply technical and practical expertise.

This GCSE allows students to study core technical and designing and making principles, including a broad range of design processes, materials techniques and equipment.



#### Assessment

Written Examination: 50%

#### What's assessed

Core technical principles
Specialist technical principles
Designing and making principles

#### Non-examined Assessment (NEA): 50%

A design folio containing a brief, research, ideas, development, evaluations and quality made outcome. This in Year 11 as the theme is set by the exam board.



#### **Beyond GCSE**

All routes through employment, further and Higher Education will be enhanced by this subject area which relates to careers in design and manufacture, engineering and electronics, architecture, graphic and product design etc.



Level 1/Level 2

### **ENGINEERING DESIGN**

### CAMBRIDGE NATIONAL IN ENGINEERING DESIGN (J822)

#### Aims of the Course

The Cambridge National in Engineering Design will inspire and equip students with the confidence to use skills that are relevant to the sector and more widely. It covers the design process, types of drawings, influences on design, and the use of computer-aided design (CAD) in Engineering. Topics include designing processes, designing requirements, communicating design outcomes, evaluating design ideas, manual production of freehand sketches/engineering drawings /use of 3-D CAD, product evaluation, modelling design ideas. The course will be delivered in workshop 657 and CAD/CAM suite 654

#### **Course Content**

- R038: Principles of Engineering Design 48 GLH
- R039: Communicating designs 36 GLH
- R040:Design,evaluation and modelling 36 GLH GLH = Guided Learning Hours



#### **Assessment**

R038: Written paper

OCR set and marked 70 marks 1hr 15 mins

**R039: Centre-assessed tasks** 

OCR moderated 60 marks Approx 10-12 hours


**RO40: Centre-assessed tasks** 

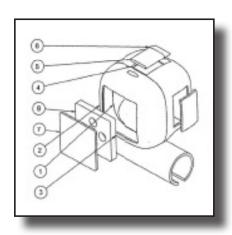
OCR moderated 60 marks Approx 10-12 hours

#### **Beyond This Course**

Progression from this course is flexible and responsive across a range of general and vocational engineering qualifications. Potential pathways are provided with learners having the underpinning skills and knowledge to enable them to choose the most appropriate progression routes which include:

- Apprenticeships and further study at Cambridge Technicals in Engineering at Levels 2 and 3
- A level Design and Technology (Level 3)
- GCSE Design and Technology (Level 1/2)
- T Level Design and Development for Engineering and Manufacturing (Level 3).







### FOOD PREPARATION AND NUTRITION

#### Aims of the Course

The course is designed to give students an opportunity to gain practical cookery skills, a thorough understanding of nutrition, a knowledge of food hygiene and the working characteristics of food.

There is a big emphasis on practical work and students will be expected to participate in practical lessons on a weekly basis.

GCSE Food Preparation and Nutrition will equip students with the knowledge, understanding and skills required to cook. It also allows students to gain knowledge of food science, nutrition and healthy eating.

It encourages students to cook and it enables them to make informed decisions about food and nutrition. It gives students the skills to be able to feed yourself and others affordably and nutritiously now and later in life. It is an invaluable life skill.

Lessons will be active and engaging and will include a range of practical lessons and theory lessons developing effective and safe cookery skills.

This is a suitable qualification for those who want to go into the food industry, study catering at college or who just enjoy cooking.

For your information our exam board is Eduqas: <u>www.eduqas.co.uk/qualifications/food-preparation-and-</u> nutrition/

#### **Course Content**

Written examination 50% of the qualification: Principles of Food Preparation and Nutrition written examination: 1 hour 45 minutes

The written exam consist of two sections containing compulsory questions and will assess six areas of content: Food Commodities, Principles of Nutrition, Diet and Good Health, The Science of Food, Where Food Comes From and Cooking and Food Preparation.

Coursework (NEA tasks) 50% of the qualification: Food Preparation and Nutrition in Action - Non-Examination Assessment (NEA): internally assessed, externally moderated. This is split into two tasks, that are completed in Year 11.

#### **Assessment**

#### Assessment 1: 15%

The Food Investigation Assessment. A scientific food investigation which will assess the learner's knowledge, skills and understanding in relation to scientific principles underlying the preparation and cooking of food.

#### Assessment 2: 35%

The Food Preparation Assessment. Prepare, cook and present a menu which assesses the learner's knowledge, skills and understanding in relation to the planning, preparation, cooking and presentation of food.

These assessments will be based on a choice of tasks released by WJEC annually.





### **GEOGRAPHY**

#### Aims of the Course

Our primary aim continues to be best summarised by the departmental vision: "In Geography we QUESTION the differences in the world and why they exist. We EXPLORE regions of the world and the people who live there. We GIVE balanced views to global issues and, as a result we SUCCEED in opening our eyes and understanding the world in which we live.

- If you are interested in studying real people in real places
- If you value knowledge of how nations rely on each other and the skills of discussion
- Problem solving and practical fieldwork
- If you believe that we have a responsibility to other people to maintain a sustainable environment for future generations
- If you hope to be suitably prepared for further academic study and/or your working life, and appreciate the benefits of a multidisciplinary subject

Above all, if you believe that teaching and learning should always be challenging, topical, motivating and fun, you are already a Geographer!

For your information our exam board is Pearson: https://qualifications.pearson.com/en/qualifications/edexcelgcses/geography-b-2016.html

#### **Course Content**

The study of Geography has changed over the last twenty years and the syllabus we use reflects this modern and forward-thinking approach. Students will follow the Edexcel B specification. This course not only develops students' ability to have a unique understanding of people and places, but it also encourages and enhances their ability to think, ask questions, solve problems and analyse information.

Students will study the following content:

#### **Component 1 - Global Geographical Issues**

Topic 1: Hazardous Earth

Tectonics, Tropical storms, Climate Change & Extreme
 Weather in the UK

Topic 2: Development Dynamics

 Measuring development, how do countries develop?, global inequalities, case study country: India

Topic 3: Challenges of an Urbanising World

 A world of growing cities, Megacities, challenges cities face, case study: Mumbai, India, Geographical skills

#### Component 2 - UK Geographical Issues

Topic 4: The UK's Evolving Physical Landscape Topic 5: The UK's Evolving Human Landscape

Topic 6: Geographical Investigations

River processes and pressures, dynamic urban areas & geographical skills

### Component 3 - People and Environment Issues - Making Geographical Decisions

Topic 7: People and the Biosphere

Topic 8: Forests under Threat

Topic 9: Consuming energy resources

Making Geographical issues

#### **Fieldwork**

Students will undertake two geographical enquiries. This will involve collecting primary data from both a physical AND a human environment. There will be specific exam questions relating to the fieldwork carried out in the Component 2 exam.

#### **Assessment**

Component 1 (1hr 30min) 37.5% Component 2 (1hr 30min) 37.5% Component 3 (1hr 30min) 25%

#### **Beyond GCSE**

Geography is an all embracing subject. Geographers have a unique view because they combine skills and attitudes drawn from other disciplines. Geography is considered to be the natural bridge between the arts and the sciences and can add an extra dimension to University and employment applications. As Geographers we are concerned with looking at many of the important issues facing the world today and we also develop a wide range of skills: but what can it do for your career?

Law, Commerce, Business, Medicine, Education, Sport and Leisure, Marine Biology, Environmental based work; these are just a few of the routes of our past students. A recent survey of employers in the North of England showed that after Maths and English, Geography is rated as one of the most useful subjects. They know that Geography helps young people to be aware of the world around them, to communicate with others and to offer fair and practical solutions to difficult issues and problems.

Places and people are amazing. Geography is the key to understanding what makes them so!

### HISTORY

#### Aims of the Course

History is the story of mankind and covers the great achievements and successes of the human race, and its spectacular failures. Any study of history investigates the great diversity of human life, power, money, living conditions, invention, science, religion and war.

In order to understand the present we have to understand the past. Without knowing what we have already done we have no way of understanding what we can do and what we might achieve in the future. History helps us to understand ourselves and other people and other cultures. It encourages a more compassionate and humane outlook. History is a great story.

For your information our exam board is Pearson: https://qualifications.pearson.com/en/qualifications/edexcelgcses/history-2016.html

#### **Course Content**

Edexcel GCSE History:

- 1. Crime and punishment in Britain, c1000—present and Whitechapel, c1870—c1900: crime, policing and the inner city
- 2. Early Elizabethan England, 1558-88
- 3. Superpower relations and the Cold War, 1941-91
- 4. The USA, 1954-75: conflict at home and abroad



#### **Assessment**

#### Examination (100%):

**Paper 1** – 1 hour 15 minutes. Section A Historic environment, 3 questions. Section B Crime and Punishment, 3 questions.

**Paper 2** – 1 hour 45 Minutes. Superpower relations, 3 questions. Early Elizabethan England, 3 questions.

**Paper 3** - 1 hour 20 minutes. The USA, 1954-75, 3 questions, question 3 split in to 4 parts.

#### **Beyond GCSE**

History develops a range of skills which are of use in both the study of other subjects and for a whole range of careers by developing skills such as; the ability to form judgements, to read with understanding, to weigh evidence, to organise ideas, to reach decisions and to write clearly.

History students learn how to research, discuss, interpret, analyse and evaluate information. GCSE history is essential to progress on to AS and A Level History at QEGS and an A Level in History is well regarded by Higher Education institutions.



GCSF

### MODERN FOREIGN LANGUAGES

#### Aims of the Course

At QEGS we believe that learning a language gives our students a skill for life, as they learn functional language that they can use for trips abroad, holidays and in the world of work. In addition to this, studying a language helps students to develop a range of other useful skills such as communication skills, problem-solving, self-confidence, resilience, and creativity. It can help students with their native language, as they make links with new vocabulary, improve their understanding of grammar, and learn techniques to memorise new words. Students also deepen their knowledge of the world around them as they explore other cultures and traditions. A foreign language qualification is highly respected in the world of education and can aid students in future college and university applications, for example for entry onto increasingly popular degree courses such as International Business. In an increasingly globalized economy, there are a wealth of career opportunities available with languages in sectors such as engineering, fashion, sports, military, journalism, marketing, intelligence, education, hospitality and travel and tourism. Statistics also show that having a language qualification can lead to a higher salary!

Language skills are used in a variety of job sectors including: Hospitality and Tourism, Publishing and Media, Education, Recruitment and HR, Law as well as Advertising and Marketing. Speaking and understanding a foreign language is also beneficial for holidays and travel.

For your information our exam board is AQA: <a href="https://www.aqa.org.uk/subjects/languages/gcse">https://www.aqa.org.uk/subjects/languages/gcse</a>

#### **Course Content**

Students follow the AQA syllabus (French 8658 / Spanish 8698).

There are three areas of study:

- Identity and culture
- Local, national, international and global areas of interest
- Current and future study and employment

Vocabulary and structures are taught across these areas through the key skills of:

- Listening
- Speaking
- Reading
- Writing

#### Assessment

#### Unit 1: Listening (25% of final grade):

Written exam

Foundation Tier: 35 minutesHigher Tier: 45 minutes

#### Unit 2: Reading (25% of final grade):

Written exam

Foundation Tier: 45 minutes

■ Higher Tier: 1 hour

#### Unit 3: Speaking (25% of final grade):

Oral exam

Foundation Tier: 7-9 minutes + preparation time

■ Higher Tier: 10-12 minutes + preparation time

#### Unit 4: Writing (25% of final grade):

Written exam

Foundation Tier: 1 hour

Higher Tier: 1 hour 15 minutes

#### **Beyond GCSE**

There is also the opportunity of work experience in France or Spain during Year 12 or Year 13. This will prepare students for studying either language as discreet subjects or combined with others in Higher Education. Some universities highly value MFL at GCSE. Learning a language fits well with any subject and it broadens your horizons as having a language qualification on your CV makes you more desirable to an employer in today's global economy. A languages qualification can lead to a career in many diverse areas such as the Law, Business, Management, Film, Computing, Engineering, Travel and Tourism, Criminology and many more, not just translating and teaching!

### **MUSIC**

#### Aims of the Course

Music influences our moods and emotions and stimulates and excites us in many ways. We hear it all the time in the charts, films, TV, games and even supermarkets. Following this GCSE Music course will develop an understanding of how music is created through five Areas of Study. These provide focus and detail of specific areas of music. In the course students will learn how to compose and develop skills in performing, composing and appraising music.

For your information our exam board is OCR: <a href="https://www.ocr.org.uk/qualifications/gcse/music-j536-from-2016/">https://www.ocr.org.uk/qualifications/gcse/music-j536-from-2016/</a>

#### **Course Content**

#### You will study:

- How to compose for, and perform on, your chosen instrument
- How to compose for a group of instruments in a style of your choice
- Use ICT and recording techniques to enhance and develop your work
- The music for your instrument and write an original composition for it
- Film Music, concentrating on how composers have written music for film and video games
- Rhythms of the world, including Calypso, Samba and African drumming
- · The Concerto through time
- The Conventions of Pop

All of this is contained in the five Areas of Study. The main skills you will develop and use will be:

Composing, Performing & Appraising

All of these skills are interrelated and will be assessed.



#### Assessment

The exam covers the full range of grades from 9 to 1. There are three aspects to the assessment:

#### **Performing:**

You will give a total of two performances (one solo, one ensemble). They will be recorded and they should add up to at least 4 minutes in length. The mark will contribute to the 60% coursework total.

#### Composing:

You will compose two pieces. One will be written to your own brief and the other will be to a brief set by the exam board (OCR). These compositions must add up to 3 minutes in length and they will contribute to the 60% coursework mark.

**Listening Paper** (approximately 90 minutes, in CD format):

This paper is based on everything you have learned in the course and will be taken at the end of Year 11. You will answer questions on different extracts of music based on any style or musical idea covered in the Areas of Study. The listening paper makes up 40% of the overall GCSE.

#### **Music Technology Options in GCSE Music**

Did you know you can enter one of the following as your "performance" instead of playing a conventional instrument? Electronic Keyboard, Beatboxing, Rapping/MC-ing, DJ-ing or Sequencing.

You can also create your composition on software such as "Garageband" or "Ableton". Please speak to Mr Atkins if you are interested in finding out more.

#### **Beyond GCSE**

GCSE music is an interesting course in its own right or may lead to further study at AS/A Level and beyond. The GCSE course will allow you to develop your Music Technology skills, leading to an A Level Music Technology course or providing you with the skills to make professional recordings of your work. It is an exciting time to work within the music industry, create your own work and publish on the Internet. Other opportunities include performance degrees (Rock Schools and Music Colleges), writing for film / TV and live performance with a band or orchestra.

### PHYSICAL EDUCATION

#### Aims of the Course

GCSE Physical Education is a fantastic course for those that are interested in both the theoretical and practical elements of sport. It provides a holistic understanding of physical education, through stimulating content related to sport and sport science, as well as the opportunity for practical assessment.

The course supports progression, from Key Stage 3, by building on the physical development skills already learned, to Key Stage 5, for students seeking to pursue further qualifications in A Level Physical Education or BTEC Sport and Exercise Science.

For your information our exam board is Pearson: https://qualifications.pearson.com/en/qualifications/ edexcel-gcses/physical-education-2016.html

#### **Course Content**

The course is made up of the following components, to develop theoretical knowledge and understanding of the factors that underpin physical activity and sport:

- Applied anatomy and physiology develop understanding of the key body systems
- Movement analysis gain knowledge of the basic principles of movement
- Physical training develop knowledge of the principles of effective training
- Health, fitness and wellbeing gain understanding of the benefits of being physically active
- Sport psychology examines the psychological factors that can affect performers
- Sociocultural influences highlights the impact of sport on society
- Use of data develop knowledge and understanding of data analysis

Students will also participate in a wide-range of team and individual sports, to gain knowledge, understanding and experience within each specific activity.



#### **Assessment**

**Examinations 60%** - The course consists of two externally examined papers, made up of multiple choice, shortanswer, and extended writing questions. Paper 1 (36%) examines applied anatomy and physiology, movement analysis physical training, and use of data. Paper 2 (24%) examines health and wellbeing, sport psychology, sociocultural influences, and use of data.

Practical Performance 30% - Students are assessed completing three physical activities, against set assessment criteria, from a set list. One must be a team activity, one must be an individual activity and one can be a free choice.

**Coursework 10%** - Students produce a Personal Exercise Programme (PEP) which they perform, analyse and evaluate.

#### **Beyond GCSE**

This course provides an excellent base of knowledge, understanding and skills that are essential in a wide range of career paths. Examples of jobs that previous students have gone on to do range from physiotherapy, sport coaching, nutritionist, sport journalism, sport betting analysis, teaching, sport science, sport materials design and sport development, to name a few. GCSE PE obviously provides a logical stepping stone for A Level PE and BTEC Sport and Exercise Science.





Level 1/Level 2

### SPORT SCIENCE

#### CAMBRIDGE NATIONAL LEVEL 1 & 2

#### Aims of the Course

The Cambridge National in Sport Science helps students appreciate how sport science underpins sport at all levels. Cambridge Nationals are vocationally related qualifications, where learners develop knowledge and understanding by applying their learning and skills to real-life contexts and work situations. Additionally, they are popular and effective because they encourage learners to think creatively and logically, whilst taking responsibility for their own learning and to develop skills that are essential for the modern day workplace. The Cambridge National Sport Science is a fantastic qualification for students that enjoy sport and physical activity, for whom entirely exam-based subjects are not the most appropriate pathway.

For your information our awarding body is OCR: <a href="https://www.ocr.org.uk/qualifications/cambridge-nationals/sport-science-level-1-2-j828/">https://www.ocr.org.uk/qualifications/cambridge-nationals/sport-science-level-1-2-j828/</a>

#### **Course Content**

The course is made up of the following components, to develop theoretical knowledge and understanding of the factors that underpin physical activity and sport:

Reducing the risk of sports injuries – knowledge of how to take part in physical activity safely. Applying principles of training - understanding how to keep performers in peak condition.

Sports nutrition - explore the role that nutrition plays and the importance of a healthy, balanced diet.

Although there is not a formal practical assessment, students will participate in practical lessons, including a wide range of team and individual sports. The purpose of these practical lessons is to gain knowledge, understanding and experience within each specific activity, so that learners can apply theoretical concepts practically and relate Sport Science to the theoretical concepts within the course.

#### Assessment

#### **Examination 40%**

 Reducing the risk of sports injuries – a 1 hour exam worth 60 marks, which comprises of some multiple choice questions, short-answer questions, and extended response questions.

#### Coursework 60%

- Applying principles of training 40%
- Sports nutrition 20%

The assessment for all coursework units are centre assessed tasks, moderated by OCR. Learners complete the majority of each assessment task during their lessons.

#### **Beyond This Course**

Sport Science obviously provides a logical steppingstone for A-level PE and BTEC Sport and Exercise Science, but this course also provides an excellent base of knowledge, understanding and skills that are essential in a wide range of career paths. Examples of jobs previous students have undertaken range from physiotherapy, sport coaching, nutritionist, sport journalism, sport betting analysis, teaching, sport science, sport materials design and sport development, to name a few.

## Technical Level 1/2 Qualification

# CONSTRUCTING THE BUILT ENVIRONMENT

#### Aims of the Course

The course is designed to give our students key life skills which will ensure that they are able to manage and look after their future properties. In addition to this students will gain an insight into the construction industry and have a greater understanding of job roles, how health and safety impacts on jobs and understand the key phases of a construction job.

For your information our awarding body is Eduqas: <a href="https://www.eduqas.co.uk/qualifications/level-1-2-vocational-award-in-construction-and-the-built-environment/">https://www.eduqas.co.uk/qualifications/level-1-2-vocational-award-in-construction-and-the-built-environment/</a>

#### **Course Content**

Unit 1 Introduction to the Built Environment: introduces learners to the built environment and provides them with the opportunity to develop skills, knowledge and understanding in identifying, explaining and evaluating different ideas and concepts of the built environment. Learners will explore a range of profession and trade roles, and some of the different structures and buildings of the built environment. The learner will explore the different types of buildings and structures that the built environment forms. Sustainability and the impact of the built environment on the local community is explored along with reduction measures that can be employed.

Unit 3 Constructing the
Built Environment: offers
learners the opportunity to
develop skills, knowledge
and understanding of three
construction trade areas of the
built environment, including
planning, undertaking and
evaluating construction tasks.



#### **Assessment**

In this two year Level 1/2 course students cover 2 units. Unit 1: Introduction to the Built Environment On-screen examination: 1 hour 30 minutes 40% of qualification. Questions requiring objective responses, short and extended answers, based around applied situations.

Unit 3: Constructing the Built Environment Controlled assessment: 30 hours 60% of qualification an assignment brief will be provided by WJEC that will include a scenario and several tasks.

Graded Level 1 Pass, Level 2 Pass, Level 2 Merit and Level 2 Distinction



### **Beyond This Course**

On completion of this qualification will be able to display a range of construction skills. Students may progress to the Level 3 qualifications at either Sixth Form or at college, Technical Levels or an Apprenticeship.



**Level 2 Technical Award** 

### CHILD DEVELOPMENT AND CARE

#### CACHE LEVEL 2 TECHNICAL AWARD IN CHILD DEVELOPMENT AND CARE

#### Aims of the Course

This qualification gives a broad and sufficiently in-depth base from which Level 2 learners at Stage 4 can begin to make informed decisions concerning future career goals and aspirations

For your information our awarding body is CACHE: <a href="https://www.qualhub.co.uk/qualification-search/qualification-detail/level-2-technical-award-in-child-development-and-care-563nationals/sport-science-level-1-2-j802-j812/">https://www.qualhub.co.uk/qualification-search/qualification-detail/level-2-technical-award-in-child-development-and-care-563nationals/sport-science-level-1-2-j802-j812/</a>

#### **Course Content**

The Level 2 Technical Award in Child Development and Care will enable learners to develop knowledge, understanding and skills in relation to the Child Development and Care sector. The qualification will cover:

- an introduction to working with children aged 0-5 years
- development and well-being 0-5 years
- child care and development 0-5 years



#### Assessment

The qualification is graded D-A\*, with A\* being the highest grade.

To gain this qualification, learners must achieve a minimum of a grade D in: each of the 2 internal mandatory assessment based units (externally set, internally marked). The scenario based 1hr 30min examination (externally set, externally marked).

\*Please note: the assessment opportunities for the externally set and marked examination is limited to one attempt and one further reattempt opportunity\*

#### **Beyond This Course**

Learners can use the qualification as part of the entry requirements into the Sixth Form where they can study a variety of Level 3 qualifications. Alternatively, learners can progress onto the next level of learning within Child Development and Care. For example, the Level 3 Technical Certificate in Child Development (available at both Derby and Buxton/Leek Colleges). Learners could also progress onto an Apprenticeship route in Childcare at either Level 2 or Level 3.

#### **Student Voice**

"When I was asked to choose an option for GCSE I saw childcare as a good option, because I aspire to be a teacher and I felt childcare would be a good steppingstone to get me there. I enjoy the layout because personally I feel that coursework suited me, because it's very relaxed and you can pick up marks throughout not just in an exam".

"It wasn't what I expected however I've also learned more than I thought I would, including skills I can use later in life, whether I go into a childcare profession or not."



The Woodroffe Benton Foundation - The Ashburnian Society

- The Old Trust (founders 1585)



# QUEEN ELIZABETH'S GRAMMAR SCHOOL

The Green Road, Ashbourne, Derbyshire, DE6 1EP

Tel: 01335 343685 Email: enquiries@queenelizabeths.derbyshire.sch.uk Web: www.queenelizabeths.derbyshire.sch.uk Twitter: @QEGS\_Ashbourne

### **Proud to be part of QEGSMAT**

Registered address: The Green Road, Ashbourne, Derbyshire DE6 1EP A company limited by guarantee registered in England & Wales Company No. 07698914